





NEW TL SERIES

CYPOUER

BUILT TOUGH POWERED TOYOTA

TL series, the Higher-end model in the CT Power product line, sets new standard for counterbalance forklifts. Diamond-cut sideline offers aggressive and modern appearance. Ergonomic design, enhanced safety and performance while lowering vibration and operating noise, and easy to maintain.





TOYOTA ENGINE

- √ Toyota-Built Engine
- **✓** Designed for Industrial Operation
- ✓ Robust and Powerful
- **✓** Long Lasting and Durable
- **✓ Excellent Cooling System for Heavy Usea**

ENGINE

SPECIFICATION

-				
•	Ω	r		C
S	C		C	3

Model

Engine

Displacement

Rated Power/r.p.m.

17/1 X_\



CT Power	ТОУОТА	ТОУОТА	
TL series	8 series	Z series	
FD25-30	62-8FD15-35J	FDZN20-30	
TOYOTA (1DZ-III)	TOYOTA (1DZ-II)	TOYOTA (1DZ-II)	
4/2486	4/2486	4/2486	
36/2400	44/2600	35/2200	

















NEW **TL** SERIES

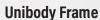
CYPOUER



Smaller Steering Wheel

- · Facilitate turning and decrease operator fatigue
- · Reduce the load on arms and shoulders
- Allow the operator to achieve convenient operating position





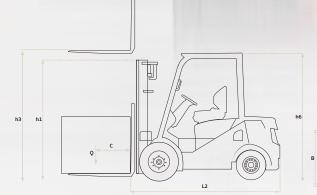
- Increase strength by boltless design
- Improve safety and allow the forklift to handle uneven surfaces and curvy paths
- Withstand long, intense transporting operation



- and loading capacity
- Increase operator's vision and safety
- Offer exceptional durability and reliability
- The new 2 stage and 3 stage masts offer up to maximum 6m height.

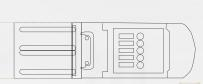
Optimum Heat Release

- New design with 40% larger radiator space
- Release heat faster and keep engine cool



Ergonomic Comfort

- Perfect shape & position of manual gear lever
- Facilitate the driver operation
- Independent dual rear lights and warning light are easy to recognize & maintain





MAIN

SPECIFICATION

31 LOII IOATION			FD25	FD30	
Capacity	Q	Load	kg	2500	3000
Load Center	С	Distance	mm	500	500
Power type	-	Diesel/Gasoline/LPG	-	Diesel/Gasoline/LPG	Diesel/Gasoline/LPG
Lift height	h3	Lift	mm	3000	3000
Mast tilting angle	-	Front/Rear	deg	6°/12°	6°/12°
Overall Dimentions	L2	Total length (without froks)	mm	2585	2690
	В	Total width	mm	1155	1295
	h1	Mast hight lowered	mm	2090	2090
	h6	Overhead guard height	mm	2195	2220
Turning Radius	R	-	mm	2280	2380







